

Expansion of statistical series since 1960

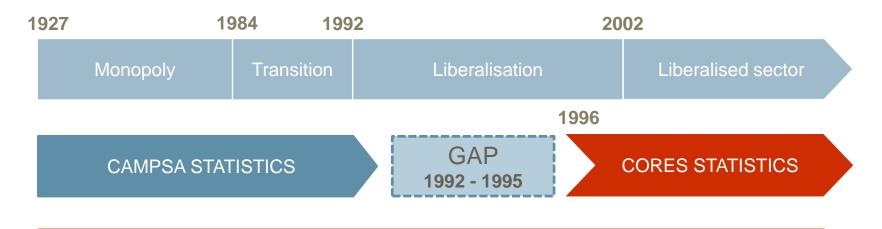
July 12, 2019



Expansion of statistical series since 1960

Different sources of statistical information in Spain, with discontinuity in periods and methodology

The issue with the hydrocarbon sector in Spain



#### Cores' Extension of Statistical Data Project

- Own methodology
- Continuity with current series from Cores
- Complete and consistent data with historical information
- Making the findings available to the general public on the website

plus 7 revised series



#### Expansion of statistical series since 1960

Series	Start year	Frecuency	
Crude Oil Imports by Country	1960	Annually 1960 -1995 / Monthly since 1996	
Indigenous Crude Oil Production	1966	Annually 1966- 1967 / Monthly since 1968	
Spanish Refinery Capacity	1984	Annually since 1984	
Refinery Production by Product Group	1960	Annually since 1960	
Petroleum Product Consumption by Group	1969	Monthly since 1969	
Petroleum Product Exports by Country		Annually 1987 -1995 / Monthly since 1996	
Petroleum Product Exports by Group	1987		
Petroleum Product Imports by Country	1301		
Petroleum Product Imports by Group			
Indigenous Natural Gas Production	1963	Annually 1963 -1967; 1982 -1995 / Monthly 1968 -1981 and since 1996	



#### Expansion of statistical series since 1960

### Integration of new contents in the Cores <u>statistics</u>, revisable every month

#### 4

#### Updated statistical series

	Data type	Starting year	Update	Files
Crude oil	Crude Oil Imports by Country	<b>1</b> 960	12/07/2019	X
	Indigenous Crude Oil Production	1966	12/07/2019	X
Refining 3	Crude Oil Balance and Refinery Output Breakdown	2012	12/07/2019	X
	Refinery Production by Product Group	1960	12/07/2019	X
	Spanish Refinery Capacity	1984	12/07/2019	X
Petroleum products 5	Petroleum Product Consumption Breakdown	1996	12/07/2019	X
	Petroleum Product Consumption by Autonomous Regions and Province	1996	12/07/2019	X
	Petroleum Product Consumption by Group	1969	12/07/2019	X
	Petroleum Product Exports by Country	1987	12/07/2019	X
	Petroleum Product Exports by Group	1987	12/07/2019	X
	Petroleum Product Imports by Country	1987	12/07/2019	X
	Petroleum Product Imports by Group	1987	12/07/2019	X
	Petroleum Product Stocks	1996	12/07/2019	X
	Petroleum Product Production Balance	2004	12/06/2019	X
	Petroleum Product Consumption by Economic Sector	2013	18/03/2019	X
Natural gas	Indigenous Natural Gas Production	1963	12/07/2019	X
	Natural Gas Consumption	2004	12/07/2019	X
	Natural Gas Exports by Country	2010	12/07/2019	X
	Natural Gas Exports by Exit Point	2010	12/07/2019	X
	Natural Gas Imports by Country	2004	12/07/2019	X
	Natural Gas Imports by Entry Point	2004	12/07/2019	X
	Natural Gas Stocks	2004	12/07/2019	X
	Natural Gas Production Balance	2005	12/06/2019	X

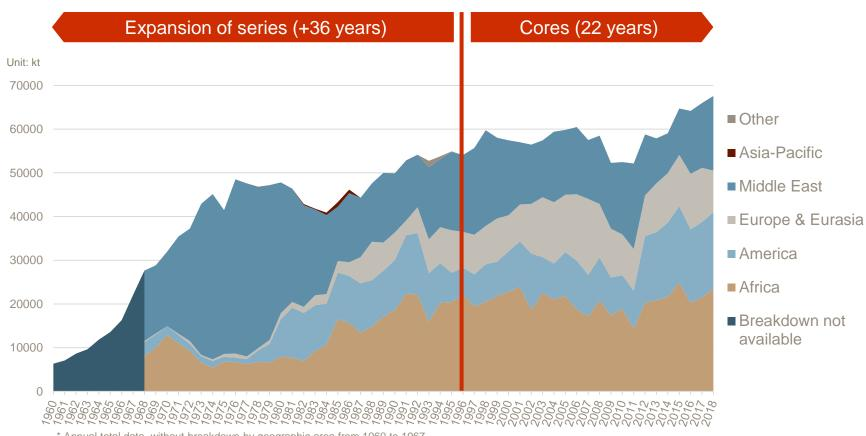
- 1. New data category
- 2. Information about the start year of the series
- 3. Three new statistical series
- 4. Seven extended series → since 1960
- 5. Change of designation of two series

Expanding the information available from 22 to almost 60 years



#### **Example: Spain's crude oil** imports available since 1960

#### **Expansion of information to almost 60 years**



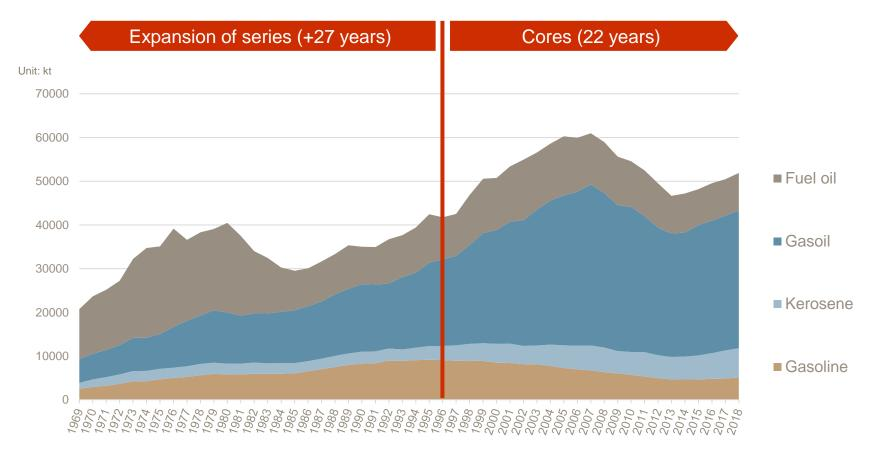
<sup>\*</sup> Annual total data, without breakdown by geographic area from 1960 to 1967

Statistical information available by countries Link to this statistical series



## Example: Oil product consumption in Spain by group since 1969

#### **Expansion of information to almost 50 years**

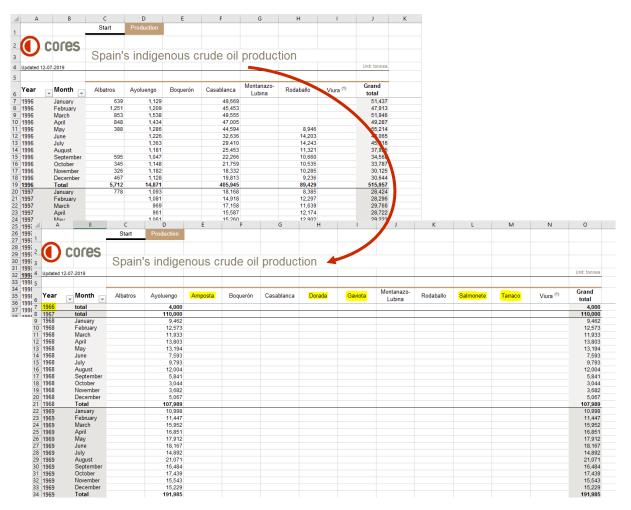


**Link** to this statistical series



#### Expansion of statistical series since 1960

## Example of a series augmentation: Spain's indigenous crude oil production



- Statistical Series updated from 1966
- Monthly data since 1968
- Integration of 5 new oil fields
- The increase of data of Spain's indigenous crude oil production from 1,700 to 3,200 figures
- <u>Link</u> to this statistical Series

# (1) cores