

PUBLIC FINANCE

Primary Credit Analysts.

Jose R Ábos Madrid (34) 91-389-6962 jose_abos@ standardandpoors.com

Secondary Credit Analysts.

Trevor Cullinan London (44) 20-7176-7110 trevor_cullinan@ standardandpoors.com

Corporación de Reservas Estratégicas de Productos Petrolíferos

Issuer Credit Rating

AAA/Stable/A-1+

Major Rating Factors

Strengths:

- Increasing strategic importance for the state and Spanish economy
- Very strong legal status
- Solid and predictable funding profile

Weaknesses:

- Lack of explicit state guarantees
- Limited asset diversification

Rationale

The ratings on Corporación de Reservas Estratégicas de Productos Petrolíferos (CORES) are based on expected and continued support from the Kingdom of Spain (AAA/Stable/A-1+). This expectation is justified by CORES' strategic importance for the national economy and its legal status as a public entity, which implies tight supervision by the Spanish state and the latter's ultimate responsibility for all of the entity's obligations. CORES benefits from a favorable regulatory environment, characterized by a full-cost, fee-based funding system that provides it with a predictable and flexible financial profile.

CORES' legal mandate is to ensure compliance with obligations under Spanish law and international regulations regarding the strategic stockholding of oil and gas products. CORES was established in 1994 as a public entity and its legal status can only be changed by law.

RatingsDirect Publication Date Jan. 12, 2007 CORES does not receive any funds from the government, nor has the state granted an explicit guarantee of CORES' liabilities. The law does not, however, preclude the granting of state financial support to CORES in a potential stress scenario.

CORES is funded exclusively through the monthly quotas it receives from its members. All oil and gas operators and importers in Spain are required by law to pay fees to CORES; failure to do so can eventually result in the termination of an operator's activities. By law, fees are set to cover all operating, financial, and administrative costs. In the event of unforeseen circumstances that could put CORES' liquidity and/or solvency at risk, the government is entitled by law to charge an extraordinary fee to CORES' members at any time.

Default and arrears on fee payments have, to date, been of minimal importance. Fee income surpluses and the selling of stocks at a profit have enabled CORES to gradually build up its financial reserves, which are expected to have totaled €78.2 million at year-end 2006. CORES borrows funds in the financial markets to finance the purchase of oil stocks. It has easy access to the international financial markets, which reflects the state support ensured by its legal framework. CORES' outstanding long-term debt was €650.4 million at year-end 2006 and budgeted at €1.6 billion for 2007, bearing no currency risk. The debt increase will finance CORES' legal requirement to build up 45 days of oil reserves.

Outlook

The stable outlook reflects the likelihood that CORES, based on its strategic role for the Spanish economy, will keep receiving strong implicit government support given that Spain's oil imports account for nearly 100% of the country's consumption needs. Standard & Poor's Ratings Services does not expect any changes to CORES' legal or regulatory status that would undermine its creditworthiness in the foreseeable future, given the continued strategic importance of the entity for the Spanish government. Total debt is expected to increase to a maximum €2 billion by year-end 2007, owing to the requirement to increase reserves gradually to 45 days of supply. This growth is unlikely to erode CORES' financial solvency or liquidity, however, given that the financial cost increase associated with the debt rise will be offset by fee hikes, which are expected to be absorbed easily by members.

Background And Business Description

Spain imports almost 100% of its oil consumption needs, resulting in high dependence on foreign supplies and risk associated with a potential disruption of international oil supply links. The Spanish government addressed this need as early as 1927, by maintaining minimum-security oil reserves, which, at the time, were equivalent to four months of oil product consumption. This strategic policy has essentially been maintained to date.

As a member of the International Energy Agency and the EU, Spain must maintain minimum stocks for three groups of oil products, equivalent to 90 days of supply and consumption (for the list, see "Operations" below), calculated based on the average consumption levels in the previous year.

The Spanish government shares the holding of such minimum-security reserves equally with the sector operators. This differs from the position in other EU countries like Germany, where all minimum-security reserves are held by solely by the state, either directly or indirectly through state-owned entities such as the German state-owned Erdoelbevorratungsverband (AAA/Stable/A-1+).

Government mandate to CORES

The Spanish government created CORES in 1994 by royal decree, granting it a mandate to constitute, maintain, and manage the minimum-security oil stocks held by the Spanish government. At that time, the strategic reserve requirement was 33% of the 90-day required minimum-security reserves of national oil

product consumption. The remaining two-thirds had to be held by the oil operators, retail distributors, and consumers of imported oil. CORES is also responsible for ensuring that the oil operators fulfill their minimum-reserve obligations. Since 2004, CORES' strategic oil reserves requirements have been increased to 50% of the minimum-security reserves, i.e., 45 days of sales and consumption of oil products.

CORES is also obliged to: insure its strategic oil reserves fully; maintain the stocks' quality and adequacy for consumption at all times; store the stocks evenly throughout Spanish territory; and keep the stocks readily available for immediate release in the event of an imminent or existing disruption of oil supplies. In a crisis scenario, it is the government's responsibility to establish by decree the use and release procedures of the minimum-security reserves, including CORES' strategic oil reserves.

Since 2004, CORES' mandate has also included the supervision of gas operators to ensure that they meet their obligations regarding liquid petroleum gas (LPG) and natural-gas minimum reserve requirements (set at 35 and 20 days, respectively), and that no more than 60% of gas resources are provided by any one country. Reflecting the new mandate, CORES' board of directors has increased its number to incorporate new representatives from the gas sector and the Comisión Nacional de Energía. Apart from this change, CORES' supervision of gas reserves, which started in 2004, has not had, and is not expected to have, any significant impact on the corporation's structure, financials, or the way it carries out its operations.

Legal Status

CORES' legal status is strong: As a public-law entity fully owned by the Kingdom of Spain, it can neither be privatized nor go bankrupt. Its legal status can only be changed through parliamentary approval. Given the entity's strategic role and the increased requirement in strategic oil reserves held by CORES, the risks of change in legal status and privatization are negligible.

CORES is subject to the supervision of the Spanish government under the tutelage of the Ministry of Industry. Due to its strategic importance, CORES' governing laws restrict its activities to those of a special-purpose entity with a clearly defined strategic role. For efficiency reasons, CORES is subject to private commercial laws and has a large degree of operational independence, however.

CORES does not receive any public funds, and the state does not grant any explicit guarantee for the company's liabilities, even though it could do so according to the current laws. Although the state is ultimately liable for CORES' obligations, only CORES' members financially support the entity's operations and debt repayment.

Government Role, Organization, And Management

The Ministry of Industry nominates CORES' president for a five-year term and has to approve the entity's annual accounts and set the unit quotas that will determine the fees paid by CORES' members and nonmembers. By law, the unit quotas must cover all CORES' operational, financial, and administrative expenses. The Ministry of Industry is also entitled to impose an extraordinary quota on CORES members at any time and for any period if CORES' financial position and solvency are at risk for any reason. No extraordinary quotas have been imposed to date because the budget is drafted so that ordinary quotas include a reasonable cushion for cost increases.

Operationally, CORES requires the government's authorization to release any strategic oil reserves (see "Stock release procedures" within "Operations" below).

The General Assembly comprises CORES members. Voting rights are proportional to the annual quota paid by each member. The Ministry of Industry has a right of veto. Any agreement requires three-quarters of members' votes. So far, the ministry has never exercised its right of veto at the General Assembly.

The board of directors is composed of the president and 11 members: Three are nominated by the Ministry of Industry, and eight by the General Assembly (of whom five represent operators in the oil sector,

two the gas sector, and one the LPG sector). Decisions require the presence of seven board members, and a simple majority applies. The president has a right of veto over any agreement reached by the board that is contrary to existing laws.

Operations

Stockholding and storage operations

Minimum-security reserves can be held in three different types of oil products: gasoline; middle distillates (diesel, kerosene, and jet fuel); and heavy fuel oils. Reserve requirements for each product category are recalculated every month and correspond to the 90-day average of sales and consumption in the preceding calendar year (with data allowing for a lag of three months).

CORES' recent obligation to increase stocks to create the 45-day reserves can be fulfilled through acquisitions in the open market and, up to a maximum of 50% of total strategic reserves, through leasing contracts with oil operators. At present, CORES has only a small own storage facility, which accounts for slightly more than 3% of its total stocks. The remainder is rented from third parties. CORES is building two additional storage facilities, which will become operational in 2007, with capacity for an additional about 3% of its storage needs. This will allow CORES to make savings on storage costs, while increasing the limited availability of storage capacity in Spain's oil market.

The leasing of stocks and renting of storage capacity must be carried out so as not to alter prices or market conditions. In addition, CORES' members are obliged to sell and lease stocks and rent storage capacities as required by CORES. To date, no member has refused to cooperate with CORES.

The previous obligation to maintain the 30-day reserves obligation was fulfilled in 2001, six years after CORES started operations, reflecting the difficulties associated with building up such a large stock of oil products, despite more favorable oil prices than at present. Despite the construction of own storage facilities, this problem continues: CORES' stock is expected to reach 35.0 days at year-end 2006, compared with the 36.4 budgeted, while the level expected for year-end 2007 will be just 39.8 days, far below the 45.0 days required by law. The corporation is planning to outsource the holding of the required additional 5.2 days through a public tender, although the success of this scheme is uncertain, given that private operators do not have much excess storage capacity either.

Stock release procedures

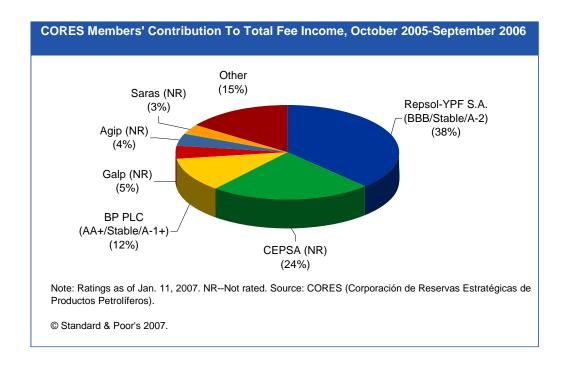
Any profits derived from the sale of oil products must be allocated to a special reserve. By Dec. 31, 2006, the special reserve amounted to €36.8 million. Never since the creation of CORES, have stocks been released due to disruption or a crisis affecting the supply of oil, nor at the discretion of the entity, given that it is still far from achieving its 45-day stock goal.

CORES finances its purchases of oil products through borrowed funds.

Membership And Fee System

Membership

All oil operators authorized to distribute oil products and LPG and, since 2004, carriers of natural gas in Spain are legally obliged to be members of CORES. Retail distributors and consumers of imported oil and gas products are obliged to pay monthly fees to CORES but do not have member status. The number of CORES members has increased to 100 from 41 at year-end 2003, largely due to the incorporation of members from the LPG and natural gas sectors. Members from the oil sector, however, continue to contribute almost 99% of the company's total fee income (see chart 1).



Fee system

The law requires fees to be calculated so as to cover all the corporation's costs: financial, operational, administrative, and the allocation to the statutory reserve. This full-cost pricing ensures CORES' financial viability despite sharp increases in costs, because the quota does not represent a material burden within the cost structure of any of the members.

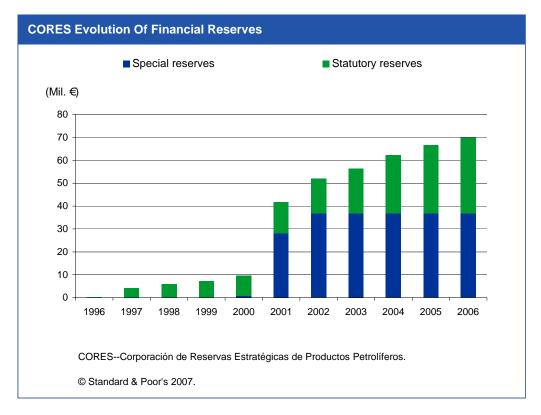
Members and nonmembers' fees are payable monthly without notice by applying the unit quotas to the volume of metric tons of products sold or consumed in the preceding month by each member and nonmember. In the event of delayed payments, CORES charges a penalty of 300 basis points over the legal Spanish interest rate of 4% (2006) for the duration of the payment moratorium. By law, failure to settle the fee within 45 days is a grave infraction. The Ministry of Industry will take action against the operator, which could eventually result in the termination of its license. Given this incentive, the rate of nonpayment is expected to remain nil or negligible.

CORES' board of directors must elaborate a nonbinding balanced annual budget, with the sole purpose of proposing unit quotas. The budget must include projections of all costs. These costs must be allocated to the oil product categories in proportion to the projected strategic reserve requirements for each category. In turn, fees receivable from sales and consumption of each type of product must cover projected expenditures per product category. Unit quotas per metric ton of product sold and consumed are then calculated, dividing the projected total fee income per product category by the projected volume of oil sales for the budgeted year.

The quotas are made official and legally binding by ministerial order early in January in the budgeted year. If CORES' actual expenditures (or revenues) turn out to be higher (or lower) than projected, or if unforeseen circumstances put CORES' liquidity at risk, the Ministry of Industry is entitled to impose an extraordinary quota on CORES' members and nonmembers. To date, no extraordinary quota has been approved given the conservative policy for setting unit quotas, which has resulted in fee surpluses every year since CORES began operations.

CORES' board of directors decides whether any of the excess fee is to be paid back to the members, and it allocates the remaining surplus to the statutory reserve. Although members have never demanded that CORES should return excess quotas, the board of directors usually decides to do so as a signal of its willingness to contain fee levels. CORES' management devotes a material part of its net income to the

statutory reserve, so that it amounts to 25% of total expenditure in the year. At year-end 2006, the statutory reserve is expected to have amounted to €3.2 million (see chart 2), which accounts for exactly 25% of 2006 expenditures and for 2.89 months of fee income, up from 2.3 months in 2003. Total equity is expected to have been €7.8.2 million in 2006, almost six months of fee income.



Since CORES' creation, defaulted payments have been immaterial, and members have routinely complied with payment obligations. At year-end 2006, overdue fees are expected to have been nil. Penalty charges for delayed payments are usually negligible, and mostly due to administrative errors of minor importance. CORES relies on Repsol-YPF S.A. (BBB/Stable/A-2) and Cepsa, the two largest oil operators in Spain, for more than 60% of its annual fee income, although quotas paid to CORES by the operators represent a minimal amount of their annual total expenses. The share of these two operators in CORES' total fee income should gradually decline—as has happened in recent years—as the Spanish oil market becomes more competitive. The concentration of CORES' fee income among a small number of operators does not pose a significant risk to its financial and funding profile, due to the special features of the entity's funding system.

Provisions against member bankruptcies

If an oil operator goes bankrupt, it ceases to operate in the market and competitors take over its market share. The quotas due each month by members are calculated by applying the unit quotas to volumes of oil products sold in the previous calendar month by each operator, and so each member's monthly quota is automatically adjusted to reflect any changes in the market structure. Any disruptions to CORES' revenue stream should be of short duration and would be unlikely seriously to affect the company's ability to carry out its operations. In any case, the Ministry of Industry can set an extraordinary quota on members and nonmembers of CORES if circumstances require.

Finances

Table 1

Corporación de Reservas Estratégicas de Productos Petrolíferos Financial Summary*								
		—Year ended Dec. 31—						
	2006	2005	2004	2003	2002			
Total revenues	139.4	110.5	98.9	99.4	101.8			
Net income from continuing operations	8.2	3.5	4.5	5.9	4.3			
Funds from operations (FFO)	9.0	3.6	4.6	6.0	4.4			
Capital expenditures	14.6	14.1	8.5	0.5	0.1			
Financial debt	1,168.5	976.3	676.9	687.2	694.0			
Common equity	78.2	70.0	66.6	62.3	56.3			
Operating income/sales (bef. D&A) (%)	30.2	20.4	20.6	24.5	28.4			
EBIT interest coverage (x)	1.2	1.2	1.3	1.3	1.2			
EBITDA interest coverage (x)	1.3	1.2	1.3	1.3	1.2			
Return on capital (%)	3.6	2.5	2.7	3.3	3.9			
FFO/debt (%)	0.8	0.4	0.7	0.9	0.6			
Debt/EBITDA (x)	27.8	43.3	33.3	28.2	24.0			

^{*}Fully adjusted.

Profit and loss account

CORES' largest operational expenditures are the maintenance and storage of the strategic stocks, which, at €3.8 million for 2006, accounted for 71% of total operational costs (see tables 2 and 3). This cost is expected to be increased by 14% in 2007 following the gradual buildup of 45-day oil reserves. Interest expenditures have increased gradually since CORES' creation, reflecting the buildup of oil reserves through debt financing.

The low interest-rate environment has contained the growth of financial costs, however, which has been lower than debt growth. Interest rates are expected to keep growing following debt increases derived from the requirement to increase strategic reserves up to 45 days of supply. Personnel costs, at €2.0 million at Dec. 31, 2006, and stock wastage, at €1.5 million (see table 3), together represented just 2.6% of total operational costs.

Fee income, at €139.4 million in 2006, accounted for almost 100% of total operating income. Although CORES' budget has to balance operational costs and revenues, the actual outcome since CORES' creation has always been a fee surplus, part of which is usually paid back to CORES' members, with the remainder allocated to the statutory reserve. In 2006, net profits are expected to have reached an outstanding €3.2 million, compared with an average of €1.5 million in the last three years. This has been driven by a much lower-than-expected stock increase. This net income excess, however, will be devolved to members after the regular contribution to the statutory reserve (see "Fee system" above). Profits from the sale of stocks are allocated to the special reserve and cannot be distributed to the members.

Table 2

Corporación de Reservas Estratégicas de Productos Petrolíferos Financial Ratios							
		—Year ended Dec. 31—					
(%)	2006	2005	2004	2003	2002	2001	
Balance sheet							
Asset growth	23.0	40.0	(0.3)	0.0	9.8	24.2	

Table 2

(%)	—Year ended Dec. 31—						
	2006	2005	2004	2003	2002	2001	
Growth in financial liabilities to banks and other creditors	23.1	40.0	(0.3)	0.0	10.1	24.0	
Liquidity and reserves							
Reserves and retained earnings/liabilities	6.3	7.0	9.5	8.8	7.9	8.1	
Reserves from stock sales/value of compulsory stocks	2.9	3.5	4.9	4.9	4.9	4.1	
Cash plus short-term assets/interest payments	0.1	0.3	0.0	62.6	48.4	46.2	
Cash plus short-term assets/total operating expenditures	0.0	0.0	0.0	12.7	12.3	13.6	
Statutory reserve (in months of membership fees)	2.9	3.2	3.1	2.4	1.8	1.8	
Profitability							
ROA (surplus/assets)	0.6	0.3	0.6	0.8	0.6	1.5	
Surplus/revenues	5.9	3.2	4.3	5.9	4.3	10.4	
Earnings growth	135.2	(18.9)	(27.4)	37.5	(58.4)	(67.8)	
Revenue and expenditure structure							
Administrative costs/total expenditures	2.7	3.0	4.2	2.8	2.7	4.0	
Interest payments/total expenditures	25.2	17.8	16.6	20.3	25.4	29.4	
Storage costs/total expenditures	71.5	79.2	79.2	76.8	71.9	66.7	
Membership fees/total revenues	100.0	100.0	98.5	99.2	100.8	91.8	
Surplus brought forward/total revenues	5.9	3.2	4.3	5.9	4.3	10.4	
Average cost of financial liabilities							
Interest payments/long-term liabilities	5.1	2.8	2.4	2.9	3.7	4.2	

Table 3

(Mil. €)	—Year ended Dec. 31—						
	2006	2005	2004	2003	2002		
Income	139.4	110.5	98.9	99.4	101.8		
Membership fees	139.4	110.5	98.9	99.4	101.8		
Change in stocks	0.0	0.0	1.4	0.0	(1.0)		
Financial income and other	0.0	0.0	0.1	0.8	0.2		
Expenditures	131.2	107.0	95.8	94.2	97.7		
Maintenance of stocks	93.8	84.7	75.9	72.3	70.2		
Financial expenditures	33.0	19.0	15.9	19.2	24.8		
Personnel + stock wastage + other	3.5	3.3	4.1	2.7	2.6		
Net profit	8.2	3.5	4.3	5.9	4.3		
Sales of stocks	N.A.	0.0	0.0	0.0	0.0		
Excess fees	N.A.	3.5	4.2	5.1	4.1		
Financial operations and other	N.A.	0.0	0.1	0.8	0.2		

N.A.—Not available.

Balance sheet

In 2006, CORES' strategic oil reserves, at €1,691 million, represented 97% of total assets. Oil stocks are valued at the average acquisition cost. At year-end 2005, the market value of CORES' stocks was €2,049

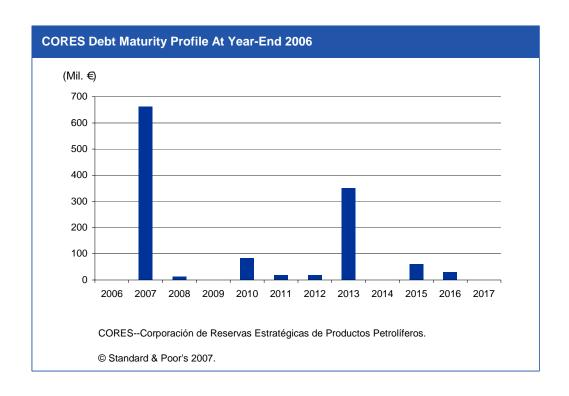
million, compared with €1,048 million at average acquisition cost. This constitutes a considerable hidden reserve.

CORES' long-term debt was €50.0 million at year-end 2006, slightly reduced compared with 2005 and 2004, in which it remained stable at €671.5 million (see table 4). By contrast, short-term debt increased to €89.0 million from just €27.0 million at year-end 2004, as the corporation had recourse to its €800.0 million short-term facilities in order to finance its reserve increase needs during 2004 and 2005. Loans account for 47% of CORES' total long-term debt. The only outstanding bond is a €50 million issue maturing in 2013 (see chart 3). CORES is expected to return to the bond markets in 2007 in order to refinance €62 million of debt maturing in that year—the bulk of which is short term—and will receive the additional €41 million needed to increase oil reserves up to the budgeted 39.8 days. This would lead to a debt stock of about €1.6 billion at year-end 2007. If the full reserve of 45 days were finally reached, debt would increase to €2.0 billion. The consequent increase in fees would continue to be immaterial for CORES' members, however.

All CORES' borrowings are denominated in euros. Reflecting the state support provided by its legal framework, CORES has access to the Spanish financial markets on very favorable terms. In addition, it has two credit lines of €80.1 million each, with only €700,000 outstanding at year-end 2004. CORES' special legal status implies that the entity does not have capital, but the law obliges it to build up a financial reserve, which, by year-end 2005, amounted to €6.5 million (including the special and statutory reserves).

Corporación de Reservas Estratégicas de Productos Petrolíferos Balance Sheet Statistics								
	—Year ended Dec. 31—							
(Mil. €)	2006	2005	2004	2003	2002			
Assets	1,318.8	1,071.9	765.9	768.2	767.9			
Strategic reserves	1,281.1	1,048.7	756.7	755.3	755.5			
Financial assets (short-term)	0.0	0.0	0.0	12.0	12.0			
Tangible and intangible assets	37.6	23.0	9.1	0.8	0.4			
Receivables	0.0	0.1	0.0	0.1	0.0			
Cash	0.0	0.0	0.0	0.0	0.0			
Liabilities	1,317.8	1,070.9	764.8	767.1	766.8			
Own funds	78.2	70.0	66.6	62.3	56.3			
Of which special reserve	36.8	36.8	36.8	36.8	36.8			
Of which statutory reserve	33.2	29.7	25.4	19.5	15.2			
Net profit	8.2	3.5	4.3	5.9	4.3			
Long-term debt	650.4	671.5	671.5	671.5	672.3			
Short-term debt including Payables	589.1	329.3	26.7	33.4	38.2			
Provisions for risk	1.1	1.1	1.1	1.1	1.1			

Table 4



Published by Standard & Poor's, a Division of The McGraw-Hill Companies, Inc. Executive offices: 1221 Avenue of the Americas, New York, NY 10020. Editorial offices: 55 Water Street, New York, NY 10041. Subscriber services: (1) 212-438-7280. Copyright 2007 by The McGraw-Hill Companies, Inc. Reproduction in whole or in part prohibited except by permission. All rights reserved. Information has been obtained by Standard & Poor's from sources believed to be reliable. However, because of the possibility of human or mechanical error by our sources, Standard & Poor's or others, Standard & Poor's does not guarantee the accuracy, adequacy, or completeness of any information and is not responsible for any errors or omissions or the result obtained from the use of such information. Ratings are statements of opinion, not statements of fact or recommendations to buy, hold, or sell any securities.

Standard & Poor's uses billing and contact data collected from subscribers for billing and order fulfillment purposes, and occasionally to inform subscribers about products or services from Standard & Poor's, our parent, The McGraw-Hill Companies, and reputable third parties that may be of interest to them. All subscriber billing and contact data collected is stored in a secure database in the U.S. and access is limited to authorized persons. If you would prefer not to have your information used as outlined in this notice, if you wish to review your information for accuracy, or for more information on our privacy practices, please call us at (1) 212-438-7280 or write us at: privacy@standardandpoors.com. For more information about The McGraw-Hill Companies Privacy Policy please visit www.mcgraw-hill.com/privacy.html.

Analytic services provided by Standard & Poor's Ratings Services ("Ratings Services") are the result of separate activities designed to preserve the independence and objectivity of ratings opinions. Credit ratings issued by Ratings Services are solely statements of opinion and not statements of fact or recommendations to purchase, hold, or sell any securities or make any other investment decisions. Accordingly, any user of credit ratings issued by Ratings Services should not rely on any such ratings or other opinion issued by Ratings Services in making any investment decision. Ratings are based on information received by Ratings Services. Other divisions of Standard & Poor's may have information that is not available to Ratings Services. Standard & Poor's has established policies and procedures to maintain the confidentiality of non-public information received during the ratings process.

Ratings Services receives compensation for its ratings. Such compensation is normally paid either by the issuers of such securities or by the underwriters participating in the distribution thereof. The fees generally vary from US\$2,000 to over US\$1,500,000. While Standard & Poor's reserves the right to disseminate the rating, it receives no payment for doing so, except for subscriptions to its publications.

Permissions: To reprint, translate, or quote Standard & Poor's publications, contact: Client Services, 55 Water Street, New York, NY 10041; (1) 212-438-9823; or by e-mail to: research_request@standardandpoors.com.

The McGraw·Hill Companies